TONONE

technical specifications

BOLT wall under fit

Design by Anton de Groof, 2013



Starting point for the products of Tonone is the passion for traditional mechanics. The first product line that resulted from this fascination is the lamp series 'Bolt'. Key element in this industrial series is the joint construction that can be adjusted with a wingnut-shaped tool. Besides being a functional tool, this wingnut is integrated in the design of the lamp itself as a distinctive visual element. The Bolt collection is available in 29 different models and in 11 colors.

Type Wall lamp
Environment Indoor

Material Steel & aluminum

Wingnut Solid Brass included

Cord length Bolt with cord | 2600 mm

Bolt install | 10 mm

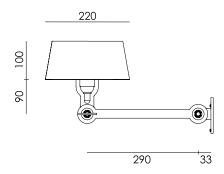
Weight 1,2 kg

Voltage 220-240 V
Max Watt 60 Watt
Socket E27
IP 20

Lightsource not included

Packaging

Weight 3,4 kg
Length 75 cm
Width 47 cm
Height 25 cm





TONONE

technical specifications







	Jith Co	:(15 ^x 3)
smokey black	1105	1113
flux green	1107	1114
pure white	1109	1116
midnight grey	1268	1269
ash grey	1112	1120
striking orange	1110	1117
lightning white	1108	1115
thunder blue	1111	1118
daybreak rose	1476	1477
sunny yellow	1434	1435
ice blue	1615	1616

6,00

TONONE

technical specifications













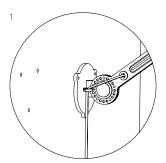






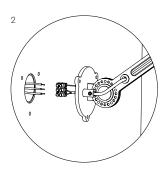


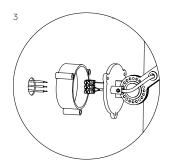




With cord

1. With powercord including switch and a plug.





Install

- 2. With terminal block to install directly on a junction box.
- 3. With optional wall ring.

Optional wall ring Article number

smokey black	1385
flux green	1386
pure white	1387
midnight grey	1388
ash grey	1389
striking orange	1390
lightning white	1391
thunder blue	1392
daybreak rose	1393
sunny yellow	1394
ice blue	1650

V06-22 tonone.com